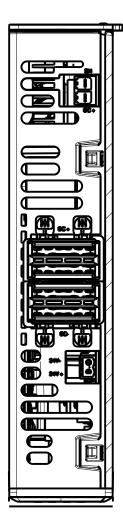
	1	2	3
А			
В			
С			
D			
E		•	<b>o</b>
			000000
F		LEFT SIDE VI	EW
G			
	NOTES:		

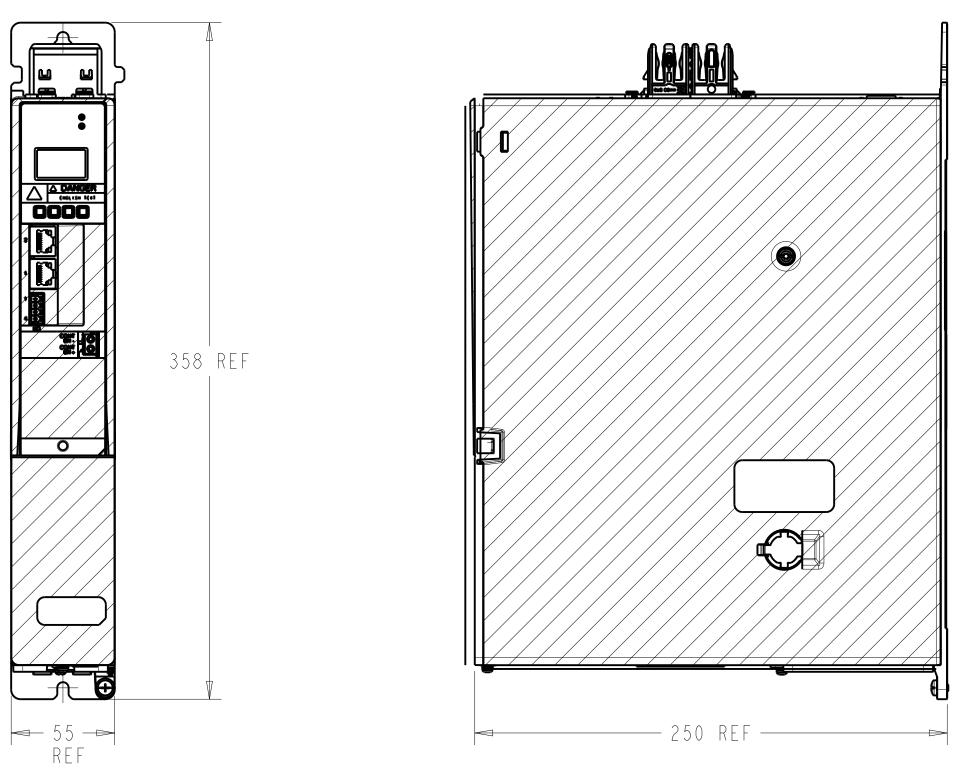
I. DIMENSIONS ARE IN MILLIMETERS

2. SEE ROCKWELL AUTOMATION PUBLICATION 2198-UM002 FOR INFORMATION ON MOUNTING THE KINETIX 5700 DRIVE SYSTEM

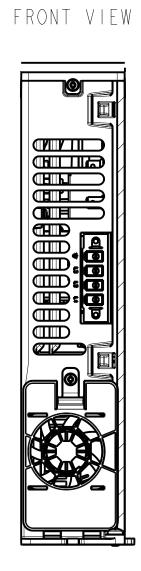
H



TOP VIEW

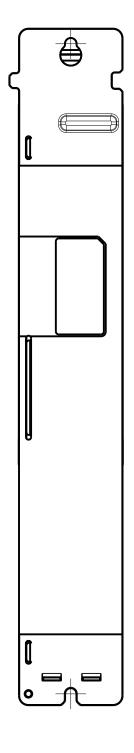


RIGHT SIDE VIEW



BOTTOM VIEW

## | 7 | 8



REAR VIEW

	CONFIDENTIAL AND PROPRIETARY INFORMATION. THIS DOCUMENT CONTAINS CONFIDENTIAL AND PROPRIETARY INFORMATION OF ROCKWELL AUTOMATION, INC. AND MAY NOT BE USED, COPIED OR DISCLOSED TO OTHERS, EXCEPT WITH THE AUTHORIZED WRITTEN PERMISSION OF ROCKWELL AUTOMATION, INC.		
S SUPPLY, 55	Sheet   Of		
	ze		Ver
	<b>、</b>	10001566900	
: APR-08-2015	/		
	<b>tion</b> <b>S SUPPLY, 55</b> SYSTEM 3 2198-P070	WellThis docum INFORMAT NOT BE USI WITH THE 7S SUPPLY, 55SizeSYSTEM 3 2198-P070Size	WellThis document contains confidential and propri INFORMATION OF ROCKWELL AUTOMATION, INC. AND NOT BE USED, COPIED OR DISCLOSED TO OTHERS, EX WITH THE AUTHORIZED WRITTEN PERMISSION OF ROCK AUTOMATION, INC.S SUPPLY, 55Sheet I Of IS SYSTEM 3 2198-P070SizeD100015666900