

RADIAL LOAD CAPACITY (Kgs) NO AXIAL LOAD - FOR L10 LIFE OF 10,000 HOURS
Radial Load Capacity at the End of the Shaft (Kgs)

2500 RPM 1750 RPM 1150 RPM 850 RPM 450 530 530 530

AXIAL THRUST CAPACITY (Kgs) NO RADIAL LOAD - FOR L10 LIFE OF 10,000 HOURS
Horizontal Mounting Load Capacity at the End of the Shaft (Kgs)

Notes: Print or enlarge waveforms for improved clarity. For additional specifications see 10000000351

REFERENCES		DESCRIPTION				CAD DOCUMENT
VERSION / CHANGE NUMBER		HPK-	CONFIDENTIAL AND PROPRIETARY INFORMATION THIS DOCUMENT CONTAINS CONFIDENTIAL AND PROPRIETARY INFORMATION OF ROCKWELL AUTOMATION, INC. AND MAY FOR BE USED, COPIED			
00	10000019	Rockwell				OR DISCLOSED TO OTHERS, EXCEPT WITH THE AUTHORIZED WRITTEN PERMISSION OF ROCKWELL AUTOMATION, INC.
		Automation				PARTS MUST CONFORM TO APPLICABLE ROCKWELL AUTOMATION MANUFACTURING STANDARDS
		DR.	VS	DATE	9/20/2006	SHEET 1 OF 4
						DOCUMENT NUMBER
				l		10000000331

Specifications:

- 1. Motor type: 4 pole, 3 phase, asynchronous, ventilated
- 2. Base speed: 1480 RPM.
- 3. Maximum speed: 3000 RPM.
- 4. Continuous stall torque: 360 Nm (3186 lb-in) max at 155C winding temperature in a 40C
- 5. Peak stall torque: 840 Nm (7434 lb-in) max.
- 6. Continuous output rating: 55.9 kW (hp) max at 1480 RPM. Continuous current @ 1480 RPM 187 Amps 0 to peak max.(132.5 Amps.RMS)
- 7. Operating voltage: 400 VAC RMS Ref. (Not for direct connection to AC line).
- 8. Continuous stall current: 187 Amps 0 to peak max.(132 Amps.RMS)
- 9. Magnetizing current: 64.3 Amps. RMS ref.
- 10. Peak stall current: 440 Amps 0 to peak max.(312 Amps. RMS)
- 11. Insulation class: 180 (H).
- 12. Housing temperature: 125C max.
- 13. Winding resistance: .036 Nom. Ohms, phase to phase at 20C to 30C.
- 14. Winding inductance: 2.15 mH, phase to phase Ref.
- 15. Dielectric rating of motor power connections (U,V,W), and thermostat connections (TS+, TS-) to ground: 2350 VAC RMS 50/60 Hz for 1 second.
- 16. Rotor inertia: .468 kg-m2 Ref.
- 17. Rotor balancing: Quality grade G-6.3.
- 18. Product weight: 474 kg (1045lb) Ref.
- 19. Operating ambient temperature: 0C to 40C (32F to 104F).
- 20. Storage ambient temperature: -30C to 70C (-22F to 158F).
- 21. Relative humidity: 5% to 95% non-condensing.
- 22. Liquid / dust protection: IP54 with blower installed...
- 23. Shock: 10 g peak max, 6 msec duration (18 occurances tested).
- 24. Vibration: 2.5 g peak max, 30 to 2000 Hz.
- 25. Shaft material: Steel, grade 1040/1045.
- 26. Paint: Black. Shaft, key (if provided), front mounting surface, and connectors are

Equivalent circuit parameters

X1: .108 Ohms/phs Ref at 20C to 30C.
X2: .153 Ohms/phs Ref at 20C to 30C.
Xm: 2.89 Ohms/phs Ref at 20C to 30C
R1: .0179 Ohms/phs Ref at 20C to 30C
R2: .0134 Ohms/phs Ref at 20C to 30C

BRAKE: 460VAC 48Nm max. holding torque

VER HPK-E1815C-SB44BA,ESE

Rockwell DOCUMENT NUMBER
10000000331

A SIZE

DESCRIPTION

2 OF

Notes: "Ref" denotes untoleranced specifications, provided for reference only.

Speed, torque and current specifications are for motor operation with Allen Bradley drives.

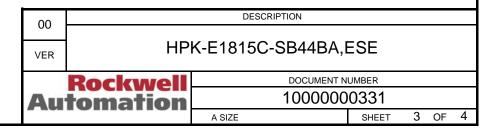
Feedback Specifications:

Electrical Hardware:

- 1. SIN, COS waveform output: 1024 sinusoids/rev.
- 2. SIN, COS waveform amplitude: 0.9 to 1.1 Volts peak to peak.
- 3. SIN -, COS voltage offset with respect to power input common: 2.2 to 2.8 VDC.
- 4. +5VDC voltage input: 4.5 to 12.0 VDC.
- 5. +5VDC current input: 125 mA DC max continuous, 1.0 A DC max inrush.
- 6. TS+, TS- thermostat operating voltage: 250 Volts max.
- 7. TS+, TS- thermostat operating current: 1.6/2.5 Amps max at 0.6/1.0 power factor.

Serial Communication:

- 1. DATA+, DATA- signal type, rate: RS 485, 9600 baud, asynchronous.
- 2. Communication hierarchy: Encoder is slave, communication is externally initiated.
- 3. Single turn absolute position value range: 0 to 32,767 steps (12 bit).
- 4. Absolute position data: Binary, value increases with CW shaft rotation viewing motor mounting face.
- 5. Data (byte) format: Start bit, 8 data bits, parity bit, stop bit.
- 6. Memory storage capacity: 128 bytes, EEPROM.
- 7. Encoder temperature data: Binary value of encoder temperature in degrees C.

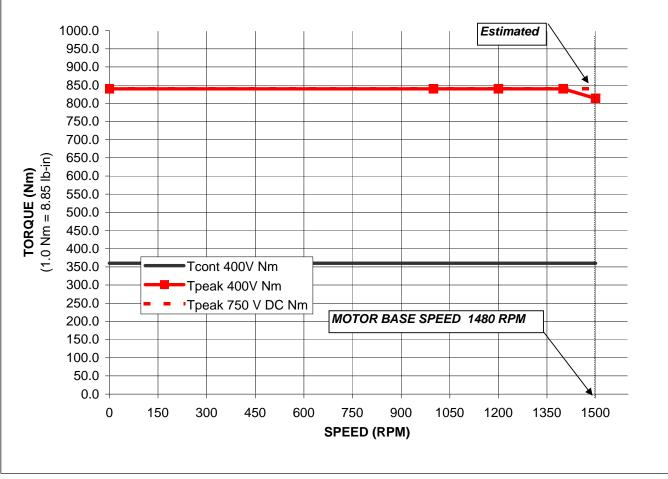


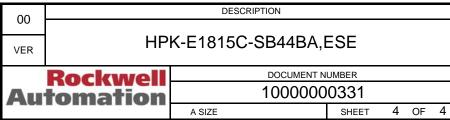
Note: "Ref" denotes untoleranced specifications, provided for reference only.

		TORQUE				
	SPEED RPM	Tcont 400V	Tpeak 400V	Tpeak 750 V DC		
	KPIVI	Nm	Nm	Nm		
	0	360.0	840.0	840.0		
	1000	360.0	840.0	840.0		
	1200	360.0	840.0	840.0		
	1400	360.0	840.0	840.0		
	1500	360.0	813.6	840.0		

	TORQUE				
SPEED RPM	Tcont 400V	Tpeak 460V	Tpeak 750 V DC		
KFIVI	lb-in	lb-in	lb-in		
0	3186.0	7434	7434		
1000	3186.0	7434	7434		
1200	3186.0	7434	7434		
1400	3186.0	7434	7434		
1500	3186.0	7200	7434		

HPK-E1815C-SB44BA Performance with 2099-BM11 at 400 VAC and 750 V DC Drive Input, 40C Motor Ambient





Note: Nm torque values shown are converted from tested lb-in data.